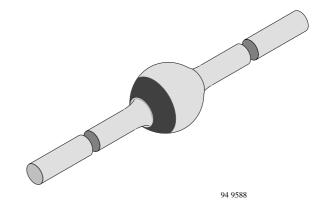




## **Fast Silicon Mesa Rectifiers**

#### **Features**

- Glass passivated junction
- Hermetically sealed package
- Low reverse current
- Soft recovery characteristics



### **Applications**

Very fast rectifiers and switches

## **Absolute Maximum Ratings**

 $T_i = 25^{\circ}C$ 

Parameter	Test Conditions	Туре	Symbol	Value	Unit
Reverse voltage		BYT56A	$V_R = V_{RRM}$	50	V
=Repetitive peak reverse voltage		BYT56B	$V_R = V_{RRM}$	100	V
		BYT56D	$V_R = V_{RRM}$	200	V
		BYT56G	$V_R = V_{RRM}$	400	V
		BYT56J	$V_R = V_{RRM}$	600	V
		BYT56K	$V_R = V_{RRM}$	800	<b>V</b>
		BYT56M	$V_R = V_{RRM}$	1000	<b>&gt;</b>
Peak forward surge current	t <sub>p</sub> =10ms, half sinewave		I <sub>FSM</sub>	80	Α
Average forward current	on PC board		I <sub>FAV</sub>	1.5	Α
	I=10mm, T <sub>L</sub> =25°C		I <sub>FAV</sub>	3	Α
Junction and storage temperature range			T <sub>j</sub> =T <sub>stg</sub>	<del>-65+175</del>	°C

#### **Maximum Thermal Resistance**

 $T_i = 25^{\circ}C$ 

Parameter	Test Conditions	Symbol	Value	Unit
Junction ambient	I=10mm, T <sub>L</sub> =constant	$R_{thJA}$	25	K/W
	on PC board with spacing 37.5mm	$R_{thJA}$	70	K/W

### **Electrical Characteristics**

 $T_i = 25^{\circ}C$ 

Parameter	Test Conditions	Type	Symbol	Min	Тур	Max	Unit
Forward voltage	I <sub>F</sub> =3A		$V_{F}$			1.4	V
Reverse current	$V_R = V_{RRM}$		I <sub>R</sub>			5	μΑ
	V <sub>R</sub> =V <sub>RRM</sub> , T <sub>i</sub> =150°C		I <sub>R</sub>			150	μΑ
Reverse recovery time	I <sub>F</sub> =0.5A, I <sub>R</sub> =1A, i <sub>R</sub> =0.25A		t <sub>rr</sub>			100	ns

## Vishay Telefunken



# **Characteristics** $(T_i = 25^{\circ}C \text{ unless otherwise specified})$

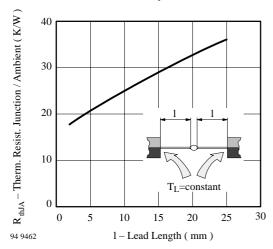


Figure 1. Max. Thermal Resistance vs. Lead Length

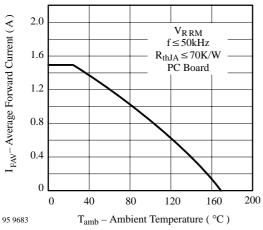


Figure 2. Max. Average Forward Current vs.
Ambient Temperature

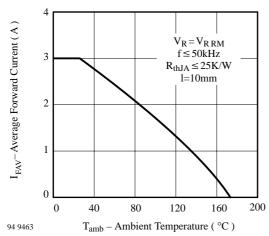


Figure 3. Max. Average Forward Current vs. Ambient Temperature

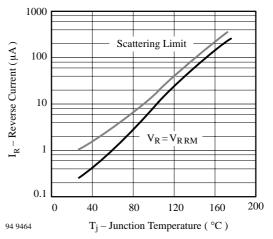


Figure 4. Reverse Current vs. Junction Temperature

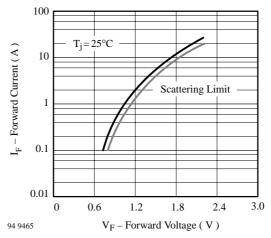
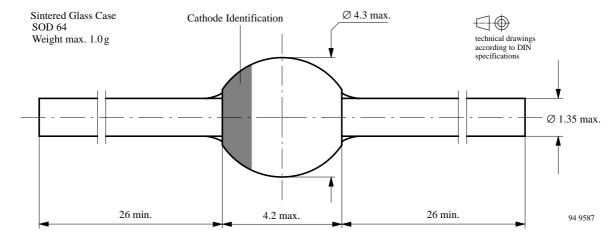


Figure 5. Forward Current vs. Forward Voltage



# Vishay Telefunken

### **Dimensions in mm**



#### Vishay Telefunken



#### **Ozone Depleting Substances Policy Statement**

It is the policy of Vishay Semiconductor GmbH to

- 1. Meet all present and future national and international statutory requirements.
- 2. Regularly and continuously improve the performance of our products, processes, distribution and operating systems

with respect to their impact on the health and safety of our employees and the public, as well as their impact on the environment.

It is particular concern to control or eliminate releases of those substances into the atmosphere which are known as ozone depleting substances (ODSs).

The Montreal Protocol (1987) and its London Amendments (1990) intend to severely restrict the use of ODSs and forbid their use within the next ten years. Various national and international initiatives are pressing for an earlier ban on these substances.

Vishay Semiconductor GmbH has been able to use its policy of continuous improvements to eliminate the use of ODSs listed in the following documents.

- 1. Annex A, B and list of transitional substances of the Montreal Protocol and the London Amendments respectively
- 2. Class I and II ozone depleting substances in the Clean Air Act Amendments of 1990 by the Environmental Protection Agency (EPA) in the USA
- 3. Council Decision 88/540/EEC and 91/690/EEC Annex A, B and C (transitional substances) respectively.

Vishay Semiconductor GmbH can certify that our semiconductors are not manufactured with ozone depleting substances and do not contain such substances.

We reserve the right to make changes to improve technical design and may do so without further notice. Parameters can vary in different applications. All operating parameters must be validated for each customer application by the customer. Should the buyer use Vishay-Telefunken products for any unintended or unauthorized application, the buyer shall indemnify Vishay-Telefunken against all claims, costs, damages, and expenses, arising out of, directly or indirectly, any claim of personal damage, injury or death associated with such unintended or unauthorized use.

> Vishay Semiconductor GmbH, P.O.B. 3535, D-74025 Heilbronn, Germany Telephone: 49 (0)7131 67 2831, Fax number: 49 (0)7131 67 2423

Document Number 86032

4 (4)