TOSHIBA Schottky Barrier Rectifier Stack Trench Schottky Barrier Type

U30GWJ2C53C

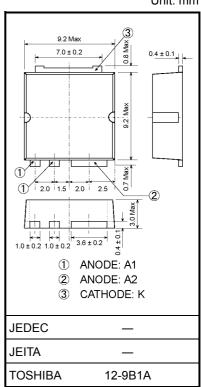
Switching Mode Power Supply Application Converter&Chopper Application

- Repetitive peak reverse voltage: $V_{RRM} = 40 V$
- Average output recified current: $I_0 = 30 A$
- Power surface mount device for thin flat package. "TFP" (Toshiba package name)

Maximum Ratings (Ta = 25°C)

Characteristics	Symbol	Rating	Unit	
Repetitive peak reverse voltage	V _{RRM}	40	V	
Repetitive peak reverse surge voltage (Note1)	V _{RRSM}	48	V	
Average output recified current	Ι _Ο	30	А	
Peak one cycle surge forward current	l=o. (300 (50 Hz)	A	
(non-repetitive, sine wave)	IFSM	330 (60 Hz)		
Junction temperature	Тј	-40 to 125	°C	
Storage temperature range	T _{stg}	-40 to 150	°C	





Weight: 0.74 g (typ.)

Polarity



*: Common Terminal

Handling Precaution

Schottky barrier diodes are having large-reverse-current-leakage characteristic compare to other rectifier products. This current leakage and not proper operating temperature or voltage may cause thermal runaway. Please take forward and reverse loss into consideration when you design.

Unit: mm

Electrical Characteristics (Ta = 25°C)

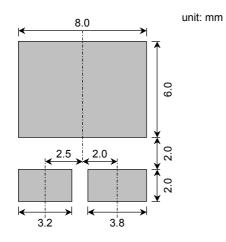
Characteristics	Symbol	Test Condition	Min	Тур.	Max	Unit
Peak forward voltage	V _{FM} I _{FM} = 15 A		_	_	0.55	V
Repetitive peak reverse current	I _{RRM}	1 V _{RRM} = 40 V		_	15	mA
Junction Capacitance	Cj	V _R = 10 V, f = 1.0 MHz	_	660	_	pF
Thermal resistance	R _{th (j-c)}	DC Total, Junction to Case	_	_	1.2	°C/W

Note2: V_{FM}, I_{RRM}, C_j: A value of one cell.

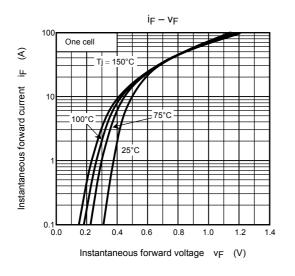
Marking

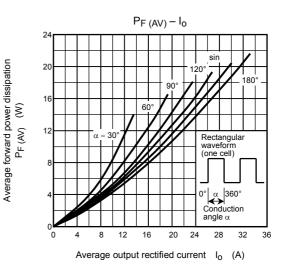
	※ 1	MARK	30GWJ2C	TYPE	U30GWJ2C53C		
5	※ 2	c					
×1 ×2 ×3	※ 3	Lot Number D Month (starting from alphabet A) Fear (last number of the christian era)					

Standard Soldering Pad

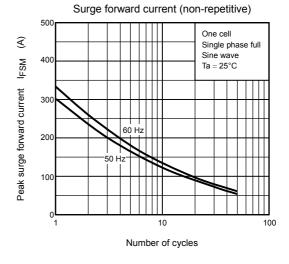


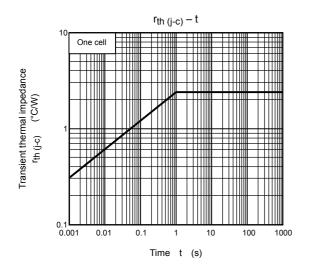
TOSHIBA

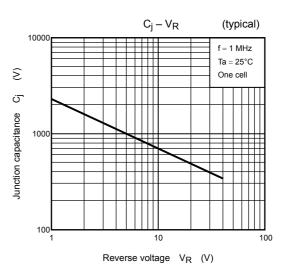




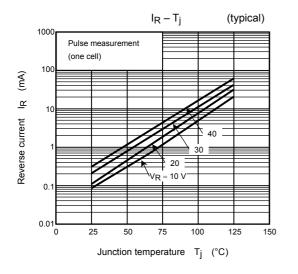
Tc max – I_o 14(Maximum allowable case temperature Tc max (°C) 120 180 100 80 60 90 120 sir Rectangular waveform 60 (one cell) 40 0° 360 $\overset{\alpha}{\checkmark}$ 20 Conduction angle α 0r 0 8 12 32 4 20 28 16 24 36 Average output rectified current I_0 (A)

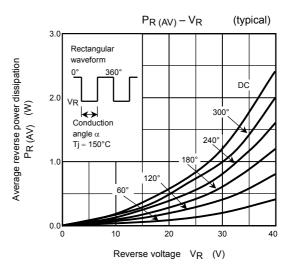






TOSHIBA





RESTRICTIONS ON PRODUCT USE

- TOSHIBA is continually working to improve the quality and reliability of its products. Nevertheless, semiconductor devices in general can malfunction or fail due to their inherent electrical sensitivity and vulnerability to physical stress. It is the responsibility of the buyer, when utilizing TOSHIBA products, to comply with the standards of safety in making a safe design for the entire system, and to avoid situations in which a malfunction or failure of such TOSHIBA products could cause loss of human life, bodily injury or damage to property.
 In developing your designs, please ensure that TOSHIBA products are used within specified operating ranges as set forth in the most recent TOSHIBA products specifications. Also, please keep in mind the precautions and conditions set forth in the "Handling Guide for Semiconductor Devices," or "TOSHIBA Semiconductor Reliability Handbook" etc..
- The TOSHIBA products listed in this document are intended for usage in general electronics applications (computer, personal equipment, office equipment, measuring equipment, industrial robotics, domestic appliances, etc.). These TOSHIBA products are neither intended nor warranted for usage in equipment that requires extraordinarily high quality and/or reliability or a malfunction or failure of which may cause loss of human life or bodily injury ("Unintended Usage"). Unintended Usage include atomic energy control instruments, airplane or spaceship instruments, transportation instruments, traffic signal instruments, combustion control instruments, medical instruments, all types of safety devices, etc.. Unintended Usage of TOSHIBA products listed in this document shall be made at the customer's own risk.
- The information contained herein is presented only as a guide for the applications of our products. No responsibility is assumed by TOSHIBA CORPORATION for any infringements of intellectual property or other rights of the third parties which may result from its use. No license is granted by implication or otherwise under any intellectual property or other rights of TOSHIBA CORPORATION or others.
- The information contained herein is subject to change without notice.