

3- Port DROP - IN CIRCULATOR / ISOLATOR 1930 - 1990 MHz

FR11-0004, FR12-0004

V2.00

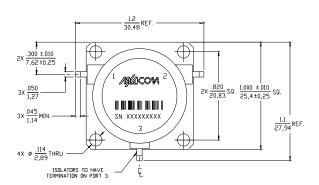
Features

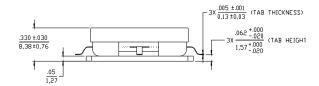
24 dB Isolation typical, 0.25 dB Insertion Loss typical.

- Custom products available with alternate configurations such as couplers, attenuators, higher power terminations, reverse circulation and termination on ports 1 or 2.
- Available as custom product without flange for surface mount applications. (solder reflow)
- Designed for Wireless Telecommunications Systems: US PCS

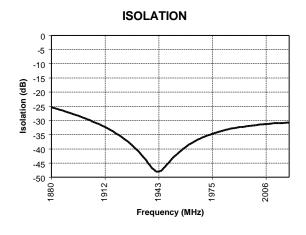
Description

M/A-COM's drop-in circulators and isolators, designed for cellular applications, feature high performance at low cost. These designs offer the best isolation per insertion loss ratio in the industry and are currently produced in the tens of thousands of pieces per year. These units can be ordered so as to be compatible with solder reflow manufacturing techniques. Both circulators and isolators are in stock at all authorized M/A-COM distributors.





Typical Performance, T = + 25° C





Frequency (MHz)

Electrical Specifications:

- 10 to + 60° C

- 30 to + 85° C

Parameter	Units	Min.	Тур.	Max.	Min.	Тур.	Max.
Isolation	dB	22	24		20	22	
Insertion Loss	dB		0.25	0.3		0.30	0.35
Forward Power	Watts			65			65
VSWR				1.20			1.22

Specifications subject to change without notice.

Ordering Information

Part Number	Device Type		
FR11-0004	Circulator		
FR12-0004	Isolator*		

*30 Watt termination on Port 3

M/A-COM Inc. 1