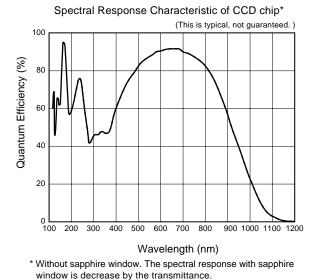


DATA SHEET

## BT(Back-thinned)-CCD Video Camera C8000-20



The C8000 camera series employs an ultra high sensitive back-thinned CCD sensor made by Hamamatsu. Especially in the UV, DUV and VUV wavelength ranges, the C8000 series offers extremely high sensitivity never before realized by other scientific CCDs.



## FEATURES

 Extremely high UV, DUV and VUV sensitivity

#### Quantum Efficiency of CCD chip

		(This is typical, not guaranteed.)		
Excimer Laser		F <sub>2</sub>	ArF	KrF
Wavelength (nm)		157	193	248
Quantum Efficiency(%)	Without sapphire window	84	57	69
	With sapphire window	34 **	42 **	55 **

\*\*Calclated value

# APPLICATIONS

- Beam Diagnostics of Stepper Excimer Lasers: F<sub>2</sub>(157 nm), ArF (193 nm), KrF (248 nm)
- Development of UV optics

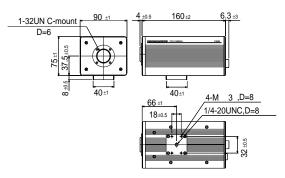
### SPECIFICATIONS

Typ number	C8000-20		
Imaging device	Back-thinned frame transfer CCD		
Effective number of pixels	640 (H) × 480 (V)		
Cell size	14 μm (H) × 14 μm (V)		
Effective area	8.96 mm(H) × 6.72mm (V)		
Frame rate	30 frame/s		
Readout noise (r.m.s.)	100 to 150 electrons		
Full well capacity typ.	65,000 electrons		
Dynamic range*	430 : 1		
Cooling method	Non-cooling		
Cooling temperature	-		
Dark current	· ·		
Exposure time	1/30 s		
A/D converter	10bit		
Data output	RS-644 digital out and RS-170A out		
External control	RS-232C		
Functions	Contrast enhancement		
	<ul> <li>(Note: The following functions are not effective with RS-644 digital output)</li> <li>Real time background subtruction</li> <li>Recursive filter (2, 4, 8, 16, 32, 64 frame selectable)</li> </ul>		
Lens mount	C-mount		
Power consumption	70VA		
Ambient storage/operating temperature	-10 to +50°C / 0 to +40°C		
Ambient storage/operating humidity	70% max. (no condensation)		

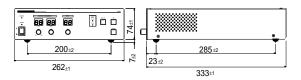
\*Calculated from the ratio of the full well capacity and the readout noise.

#### DIMENSIONAL OUTLINES (UNIT: mm)

Camera head (approx. 1.3 kg)



• Camera controller (approx. 5.0 kg)





\* Product and software package names noted in this documentation are trademarks or registered trademarks of their respective manufacturers.

- Subject to local technical requirements and regulations, availability of products included in this promotional material may vary. Please consult with our sales office.
- Information furnished by HAMAMATSU is believed to be reliable. However, no responsibility is assumed for possible inaccuracies or omissions.
   Specifications and external appearance are subject to change without notice.
- © 2003 Hamamatsu Photonics K.K.

#### HAMAMATSU

#### Homepage Address http://www.hamamatsu.com

HAMAMATSU PHOTONICS K.K., Systems Division

812 Joko-cho, Hamamatsu City, 431-3196, Japan, Telephone: (81)53-431-0124, Fax: (81)53-435-1574, E-mail:export@sys.hpk.co.jp *U.S.A. and Canada*: Hamamatsu Photonic Systems: 360 Foothill Road, Bridgewater, N.J. 08807-0910, U.S.A., Telephone: (1)908-231-1116, Fax: (1)908-231-0852, E-mail: usa@hamamatsu.com *Germany*: Hamamatsu Photonics Deutschland GmbH: Arzbergerstr. 10, D-82211 Herrsching am Ammersee, Germany, Telephone: (49)8152-375-0, Fax: (49)8152-3658, E-mail: info@hamamatsu.de *France*: Hamamatsu Photonics France S.A.R.L.: 8, Rue du Saule Trapu, Parc du Moulin de Massy, 91882 Massy Cedex, France, Telephone: (33)1 69 53 71 00, Fax: (33)1 69 53 71 10, E-mail: info@hamamatsu.fr *United Kingdom*: Hamamatsu Photonics Norden AB: Smidesvägen 12, SE-171-41 Solna, Sweden, Telephone: (49)8-509-031-01, E-mail: info@hamamatsu.et *Italy*: Hamamatsu Photonics Italia S.R.L.: Strada della Mois, 1/E 20020 Arese (Milano), Italy, Telephone: (39)02-935 81 733, Fax: (39)02-935 81 741, E-mail: info@hamamatsu.it *U.J. (2002)* LIDK

Cat. No. SICS1069E06 JUL/2003 HPK Created in Japan (PDF)