

Customer Name	Standard	FUJITSU MEDIA DEVICES LIMITED		
System	JCDMA/Rx	DATE	Aug. 31, 2001	
FMD Part Number	FAR-F5CP-851M00-L21E	Version 1.0		
Customer Number		Reference No.		

Item	Condition	Unit	Specification		Remarks	
			Min.	Тур.	Max.	
Frequency Passband		MHz	832 - 870			
Insertion loss	within passband	dB	-	2.5	3.5	
Passband Ripple	within passband	dB	-	1.0	2.0	
VSWR	within passband	-	-	2.7	3.0	
Absolute attenuation	D.C- 170 MHz	dB	20	24	-	
	170- 720 MHz	dB	18	20	-	
	720- 770 MHz	dB	20	22	-	
	770- 815 MHz	dB	25	27	-	
	818 MHz	dB	15	30	-	
	887- 897 MHz	dB	20	30	-	
	897- 925 MHz	dB	23	25	-	
	925-1100 MHz	dB	22	24	-	
	1100-2000 MHz	dB	20	25	-	
Impedance in passband	within passband	Ohm	-	50	-	
Storage temperature		°С	-40 to +100			
Operating temperature		°С	-30 to +85			
Maximum input power (pass band)		dBm	23 min.			
Package size SMD		mm	2.5 x	2.0 x 1.0	max.	

Customer Name	Standard	FUJITSU MEDIA DEVICES LIMITED		
System	JCDMA/Rx	DATE	Aug. 31, 2001	
FMD Part Number	FAR-F5CP-851M00-L21E	Version 1.0		
Customer Number		Reference No.		

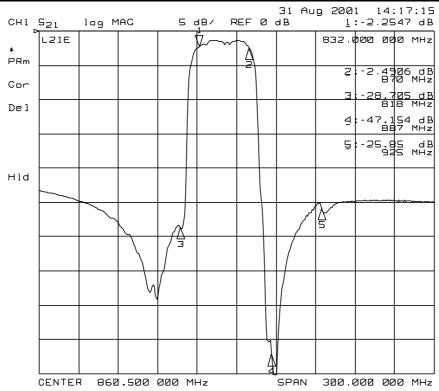


Fig. 1 Pass-band Characteristics

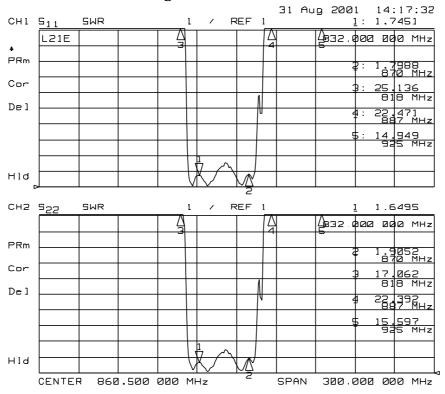


Fig.2 VSWR



Customer Name	Standard	FUJITSU MEDIA DEVICES LIMITED		
System	JCDMA/Rx	DATE	Aug. 31, 2001	
FMD Part Number	FAR-F5CP-851M00-L21E	Version 1.0		
Customer Number		Reference No.		

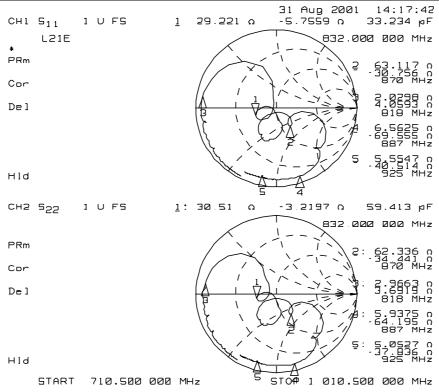


Fig.3 Impedance

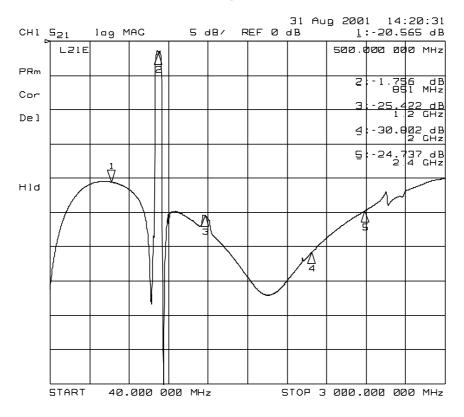


Fig. 4 Wide-band Characteristics