MONOLITHIC CRYSTAL FILTERS

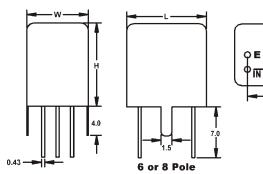
Fox filters offer excellent features such as sharp cut off characteristics, low loss and high stability over a wide temperature range which are superior to LC Filters and Ceramic Filters.

The basic building block for all custom built Fox filters is the twopole monolithic filter available in standard package as shown. Twopole monolithic filters are cascaded to produce four, six and eight pole filter responses with the addition of coupling capacitors between two-pole sections. Standard Fox filters are available with center frequencies from 10.7 MHz to 90 MHz, and from two to eight poles.

For custom made filters, please specify the following: • Ripple

- · Holder Size
- Insertion Loss • Nominal Frequency • Attenuation
- Pass Bandwidth
- Terminating Impedance
- Spurious Response Operating Temp. Range

Note: 45F Series 45.000 MHz fundamental is a special filter designed for mobile radio and cellular phone applications.



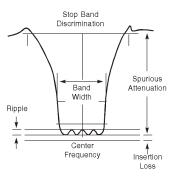
MULTI-POLE PACKAGE DIMENSIONS

CASE TYPE	L	W	Н	Α	В						
С	0.590 (15.0)	0.472 (12.0)	0.591 (15.0)	0.354 (9.0)	0.197 (5.0)						
D	0.728 (18.5)	0.472 (12.0)	0.591 (15.0)	0.531 (13.5)	0.197 (5.0)						
CN	0.433 (11.0)	0.335 (8.5)	0.453 (11.5)	0.291 (7.4)	0.157 (4.0)						

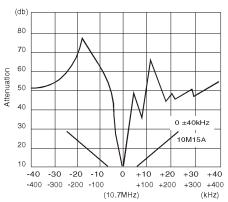
ουτο

EC

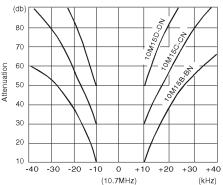




10.7MHz TWO POLE CHARACTERISTICS




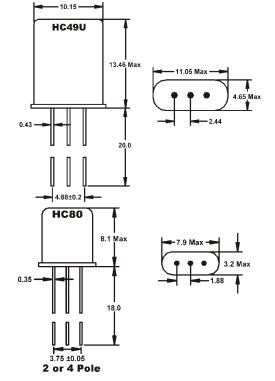
MULTI-POLE CHARACTERISTICS





FOX Electronics 5570 Enterprise Parkway Fort Myers, Florida 33905 USA +001(239)693-0099 FAX +001(239)693-1554 http://www.foxonline.com 70 © 2002 FOX ELECTRONICS





FILTERS

STA	MDAKI		NOL			CRY	217	AL FILI		LKS				
Туре	Frequency MHz	Pole	Case	Pass dB	Band kHz	dB	Stop kHz	Band d B	kHz	Ripple Max dB	Loss Max dB	dB	Attenuation Guaranteed to ±kHz	Terminating Impedance ohms/pF
10M7A	10.700	2	49U	3	±3.75	20	±18			0.5	1.5	35 40	$+300 \sim +1000$ -200 ~ -1000	1.8K//6.0
10M7B	10.700	4	49Ux2	3	±3.75	40	±14			1.0	2.5	50 70	$+300 \sim +1000$	1.8K//5.0
10M7C	10.700	6	С	3	±3.75	45	±8.75	65	±12.5	2.0	3.5	65	$-200 \sim -1000$ $\pm 12.5 \sim \pm 300$	Cc = 11pF 1.8K//5.0
10M7D	10.700	8	D	3	±3.75	65	±8.75	90	±12.5	2.0	4.0	90	$\pm 12.5 \approx \pm 300$ $\pm 12.5 \approx \pm 300$	1.8K//5.0
10M12A	10.700	2	49U	3	±6.0	20	±25			0.5	1.5	35 40	$+300 \sim +1000$ -200 ~ -1000	3.3K//1.5
10M12B	10.700	4	49Ux2	3	±6.0	40	±20			1.0	2.5	50	$+300 \sim +1000$	3.3K//1.5
10M12C	10.700	6	С	3	±6.0	50	±14	65	±20	2.0	3.0	70 65	$-200 \sim -1000$ $\pm 20 \sim \pm 300$	Cc = 6pF 3.3K//2.0
10M12D	10.700	8	D	6	±6.0	65	±14	90	±20	2.0	3.5	90	±20 ~ ±300	3.3K//2.0
10M15A	10.700	2	49U	3	±7.5	18	±25			0.5	1.5	35 40	$+300 \sim +1000$ $-200 \sim -1000$	3.0K//2.0
10M15B	10.700	4	49Ux2	3	±7.5	40	±25			1.0	2.5	50 70	$+300 \sim +1000$ $-200 \sim -1000$	3.0K//2.0 Cc = 5pF
10M15C	10.700	6	С	3	±7.5	50	±17.5	65	±25	2.0	3.0	65	$\pm 25 ~\sim~ \pm 300$	3.3K//1.5
10M15D	10.700	8	D	6	±7.5	65	±17.5	90	±25	2.0	3.5	90	$\pm 25 ~\sim~ \pm 300$	3.3K//1.5
10M20A	10.700	2	49U	3	±10.0	18	±34			0.5	1.5	35 40	$+300 \sim +1000$ $-200 \sim -1000$	3.9K//1.0
10M20B	10.700	4	49Ux2	3	±10.0	40	±34			1.0	2.5	50 70	$+300 \sim +1000$ $-200 \sim -1000$	3.9K//1.0 Cc = 3pF
16M15A	16.900	2	49U	3	±7.5	18	±25			0.5	1.5	35 40	$+300 \sim +1000$ -200 ~ -1000	1.8K//2.0
16M15B	16.900	4	49Ux2	3	±7.5	40	±25			1.0	2.5	50	$+300 \sim +1000$	1.8K//1.5
16M15C	16.900	6	С	3	±7.5	45	±17.5	65	±25	2.0	3.0	70 65	$-200 \sim -1000$ $\pm 25 \sim \pm 300$	Cc = 7.5pF 1.8K//1.5
16M15D	16.900	8	D	3	±7.5	65	±17.5	90	±25	2.0	3.5	90	$\pm 25 \approx \pm 300$ $\pm 25 \approx \pm 300$	1.8K//1.5
21M7A	21.400	2	HC80	3	±3.75	20	±18			0.5	1.5	35 50	$+350 \sim +1000$ $-200 \sim -1000$	850//6.0
21M7B	21.400	4	HC80x2	3	±3.75	40	±14			1.0	2.5	65 80	$+350 \sim +1000$ $-200 \sim -1000$	850//5.0
21M7C	21.400	6	CN	3	±3.75	45	±8.75	65	±12.5	2.0	3.0	65	$\pm 12.5 \sim \pm 300$	Cc = 16pF 850//5.0
21M70 21M7D	21.400	8	CN	3	±3.75	65	±9.0	90	±12.5	2.0	4.0	90	$\pm 12.5 \sim \pm 300$ $\pm 12.5 \sim \pm 300$	850//5.0
21M12A	21.400	2	HC80	3	±6.0	20	±25			0.5	1.5	35 50	$+350 \sim +1000$ $-200 \sim -1000$	1.2K//3.0
21M12B	21.400	4	HC80x2	3	±6.0	40	±20			1.0	2.5	65 80	$+350 \sim +1000$	1.2K//2.5
21M12C	21.400	6	CN	3	±6.0	45	±14	65	±20	2.0	2.5	65	-200 ~ - 1000 ±20 ~ ±300	Cc = 10.5pF 1.2K//2.5
21M12C	21.400	8	CN	3	±6.0	65	±14	90	±20	2.0	3.0	90	$\pm 20 \sim \pm 300$ $\pm 20 \sim \pm 300$	1.2K//2.5
21M15A	21.400	2	HC80	3	±7.5	18	±25			0.5	1.5	35 50	$+350 \sim +1000$ $-200 \sim -1000$	1.5K//2.0
21M15B	21.400	4	HC80x2	3	±7.5	40	±25			1.0	2.5	65 80	$+350 \sim +1000$ $-200 \sim -1000$	1.5K//2.0 Cc = 8pF
21M15C	21.400	6	CN	3	±7.5	45	±17.5	65	±25	2.0	2.5	65	$\pm 200 \approx \pm 1000$ $\pm 25 \approx \pm 300$	1.5K//2.0
21M15D	21.400	8	CN	3	±7.5	65	±17.5	90	±25	2.0	3.0	90	$\pm 25 \sim \pm 300$ $\pm 25 \sim \pm 300$	1.5K//2.0
21M20A	21.400	2	HC80	3	±10.0	18	±34			0.5	2.0	35 50	$+350 \sim +1000$ -200 ~ -1000	1.8K//1.5
21M20B	21.400	4	HC80x2	3	±10.0	40	±34			1.0	2.5	65 80	+350 ~ +1000	1.8K//1.5
21M30A	21.400	2	HC80	3	±15.0	15	±45			0.5	1.5	35	$-200 \sim -1000$ +350 ~ +1000	Cc = 5pF 3.0K//0.5
21M30B	21.400	4	HC80x2	3	±15.0	40	±50			1.0	2.5	50 65	$-300 \sim -1000$ +350 $\sim +1000$	3.0K//-0.5
45F15A	45.000	2	HC80	3	±7.5	15	±25			1.0	2.0	80 35	$-300 \sim -1000$ +500 $\sim +1000$	Cc = 3pF 650//4.5
45F15B	45.000	4	HC80x2	3	±7.5	30	±25			1.0	3.0	40 70	$-200 \sim -1000$ +500 $\sim +1000$	650//1.5
	45.000	2										35	-200 \sim -1000	Cc = 9pF 700//2.5
45F20A			HC80	3	±10.0	15	±34			1.0	2.0	40	$+500 \sim +1000$ $-200 \sim -1000$	
45F20B	45.000	4	HC80x2	3	±10.0	40	±48			1.0	3.0	70	$+500 \sim +1000$ $-200 \sim -1000$	700//1.5 Cc = 6.5pF
45F30A	45.000	2	HC80	3	±15.0	15	±50			1.0	2.0	35	$+500 \sim +1000$ $-300 \sim -1000$	800//1.5
45F30B	45.000	4	HC80x2	3	±15.0	40	±60			1.0	3.0	70	$+500 \sim +1000$ -300 ~ -1000	800//1.0 Cc = 5pF
45M15A	45.000	2	HC80	3	±7.5	18	±28			1.0	2.0	35	$+500 \sim +1000$ $-200 \sim -1000$	4K//-1.0
45M15B	45.000	4	HC80x2	3	±7.5	40	±30			1.0	3.0	70	$+500 \sim +1000$	4K//-1.0
45M20A	45.000	2	HC80	3	±10.0	15	±30			1.0	2.0	35	$-200 \sim -1000$ +500 ~ +1000	Cc = -1pF 5K//-1.0
45M20B	45.000	4	HC80x2	3	±10.0	35	±40			1.0	3.0	70	$-200 \sim -1000$ +500 $\sim +1000$	5K//-1.0
70M15A	70.000	2	HC80	3	±7.5	15	±30			1.0	2.0	35	$-200 \sim -1000$ +500 $\sim +1000$	Cc = -1.5pF 2.0K//-1.0
70M15A	70.000	4	HC80x2	3	±7.5	25	±25			1.0	3.0	70	$-200 \sim -1000$ +500 $\sim +1000$	2.0K//-1.0
													-200 \sim -1000	Cc = -1pF
70M20A 70M20B	70.000	2	HC80	3	±10.0	15	±40			1.0	2.0	35	$+500 \sim +1000$ $-200 \sim -1000$	2.5K//-1.0
	70.000	4	HC80x2	3	±10.0	35	±40		Т	1.0	3.0	70	$+500 \sim +1000$	2.5K//-1.0

FOX Electronics 5570 Enterprise Parkway Fort Myers, Florida 33905 USA +001(239)693-0099 FAX +001(239)693-1554 http://www.foxonline.com 71